
Proven Step Approach to Consistently Write Quality Applications That Land

In today's competitive job market, it is more important than ever to write quality applications that land. A well-written application can make you stand out from the crowd and increase your chances of getting an interview. This book provides a step-by-step approach to writing quality applications that land. It covers everything from identifying your target audience to writing effective content and formatting your application.



The Winning Application Workbook: A proven 4-step approach to consistently write quality applications that land interviews

🚖 🚖 🏫 🏫 🐈 5 out of 5 Language : English File size : 2594 KB Text-to-Speech : Enabled Screen Reader : Supported Enhanced typesetting: Enabled Word Wise : Enabled Print length : 43 pages Lending : Enabled



Step 1: Identify Your Target Audience

The first step to writing a quality application is to identify your target audience. Who are you writing the application for? What are their needs and interests? Once you know your target audience, you can tailor your application to their specific needs.

Step 2: Write Effective Content

The content of your application is the most important part. It is what will convince the hiring manager that you are the right person for the job. When writing your content, focus on highlighting your skills and experience that are relevant to the job you are applying for. Use strong action verbs and specific examples to support your claims.

Step 3: Format Your Application

The format of your application is also important. It should be easy to read and visually appealing. Use a clear font and font size. Use headings and subheadings to organize your content. And make sure to proofread your application carefully before submitting it.


Step 4: Submit Your Application

Once you have written and formatted your application, it is time to submit it. There are a few different ways to submit an application. You can mail it, email it, or submit it online. Be sure to follow the instructions on the job posting for submitting your application.

Step 5: Follow Up

After you have submitted your application, be sure to follow up. This shows the hiring manager that you are interested in the job and that you are serious about your application. You can follow up by email or phone. Be polite and professional in your follow-up.

Writing a quality application is essential to landing a job. By following the steps outlined in this book, you can increase your chances of writing an application that lands. So what are you waiting for? Start writing today!



The Winning Application Workbook: A proven 4-step approach to consistently write quality applications that land interviews




Language : English
File size : 2594 KB
Text-to-Speech : Enabled
Screen Reader : Supported
Enhanced typesetting : Enabled
Word Wise : Enabled
Print length : 43 pages
Lending : Enabled





Principles and Persons: The Legacy of Derek Parfit

Derek Parfit's 1984 book, Principles and Persons, is a seminal work in contemporary philosophy. It has had a profound impact on our understanding of ethics...



Partners For Life: Raise Support For Your Missionary Work And Build Partner Team

Are you a missionary or ministry leader struggling to raise support? Do you find yourself spending countless hours on the phone or writing emails, only to come up short? If...