Unleash Your Inner Chess Master: Dive into the Italian Game and Evans Gambit

Are you ready to take your chess game to the next level? Look no further than the Italian Game and Evans Gambit, two dynamic and aggressive chess openings that will leave your opponents reeling.



Italian Game and Evans Gambit by Jan Pinski

4.2 out of 5

Language : English

File size : 17499 KB

Text-to-Speech : Enabled

Screen Reader : Supported

Enhanced typesetting : Enabled

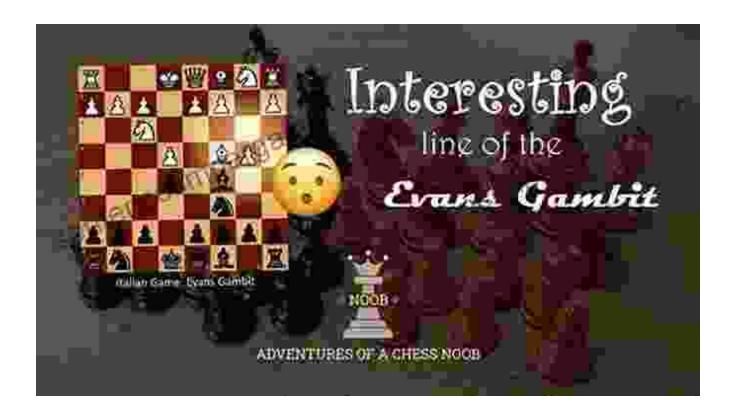
Print length : 474 pages

Lending : Enabled



The Italian Game: A Classic Opening

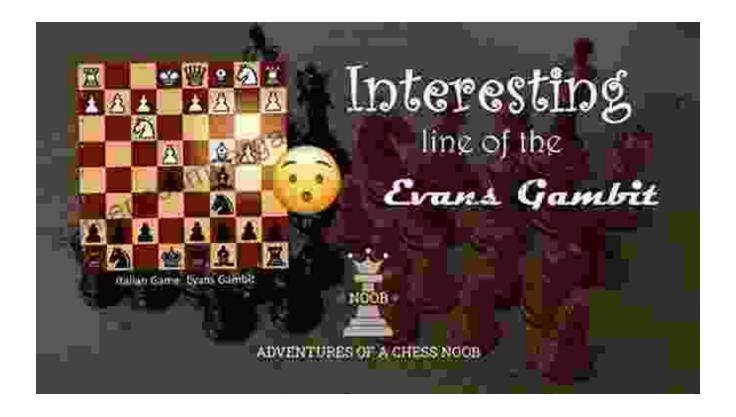
The Italian Game is a timeless opening that has been played by chess masters for centuries. It is characterized by the moves 1. e4 e5 2. Nf3 Nc6 3. Bc4.



The Italian Game offers White a number of advantages. First, it gives White control of the center of the board with the pawns on e4 and e5. Second, it develops the bishop to a powerful square where it can attack the f7 pawn and put pressure on Black's kingside. Third, it prepares for a quick attack on Black's king with the moves Nf3, Bc4, and Qh5.

The Evans Gambit: A Risky but Rewarding Opening

The Evans Gambit is a more aggressive opening than the Italian Game. It is characterized by the moves 1. e4 e5 2. Nf3 Nc6 3. Bc4 Bc5 4. b4.



The Evans Gambit opening position

The Evans Gambit is a risky opening, but it can be very rewarding if played correctly. White sacrifices a pawn on b4 in Free Download to gain a number of advantages. First, it opens up the b-file, which White can use to attack Black's king. Second, it develops the bishop to a powerful square where it can attack the f7 pawn and put pressure on Black's kingside. Third, it prepares for a quick attack on Black's king with the moves Nf3, Bc4, and Qh5.

How to Master the Italian Game and Evans Gambit

To master the Italian Game and Evans Gambit, you need to understand the basic principles of these openings and practice them regularly. Here are a few tips to help you get started:

- Control the center. The center of the board is the most important area in chess. By controlling the center with your pawns and pieces, you can restrict your opponent's movement and attack their king.
- 2. Develop your pieces. Developing your pieces early in the game is essential for controlling the board and attacking your opponent. Knights should be developed to active squares where they can attack multiple pieces. Bishops should be developed to diagonals where they can attack vulnerable pawns and pieces.
- 3. Attack your opponent's king. The ultimate goal of chess is to checkmate your opponent's king. By attacking your opponent's king early in the game, you can put them under pressure and force them to make mistakes.

The Italian Game and Evans Gambit are two dynamic and aggressive chess openings that can help you win more games. By understanding the basic principles of these openings and practicing them regularly, you can become a more confident and successful chess player.

So what are you waiting for? Free Download your copy of Italian Game And Evans Gambit today and start winning more chess games!

P.S. As a bonus, when you Free Download today, you'll also receive a free video course on chess strategy and tactics. This course will help you improve your chess skills even faster.

Click here to Free Download your copy of Italian Game And Evans Gambit today!



Italian Game and Evans Gambit by Jan Pinski

4.2 out of 5

Language : English

File size : 17499 KB

Text-to-Speech : Enabled

Screen Reader : Supported

Enhanced typesetting : Enabled

Print length : 474 pages


Lending : Enabled





Principles and Persons: The Legacy of Derek Parfit

Derek Parfit's 1984 book, Principles and Persons, is a seminal work in contemporary philosophy. It has had a profound impact on our understanding of ethics...



Partners For Life: Raise Support For Your Missionary Work And Build Partner Team

Are you a missionary or ministry leader struggling to raise support? Do you find yourself spending countless hours on the phone or writing emails, only to come up short? If...